

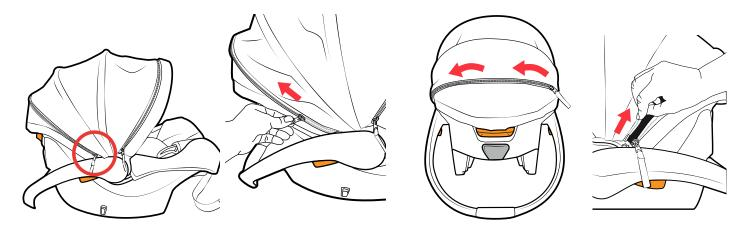
WARNING: Avoid serious injury or death to your child. You must read and understand the Canopy Features instructions and the instructions in the User Guide. If you do not understand these instructions, **STOP and call Chicco at 1-877-424-4226.**

SS0026E_02

INSTRUCTIONS: KeyFit[®] 35 Zip Canopy Features

IMPORTANT: Please also refer to the instructions that came with your product.

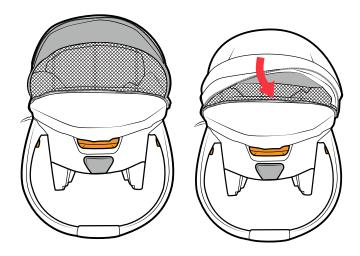
Canopy Mesh Panel:



Open Canopy fully and locate the zipper on the Back Panel, as shown. Unzip the zipper slider and remove the zipper pin from the retainer box to separate both sections of the zipper.

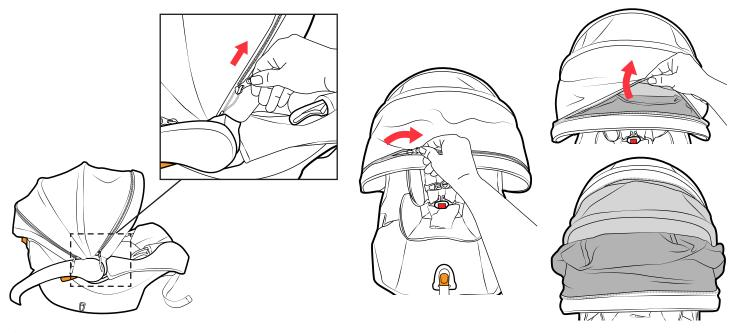


Pull the Back Panel Fabric forward to lay flat over top of the middle Canopy section.

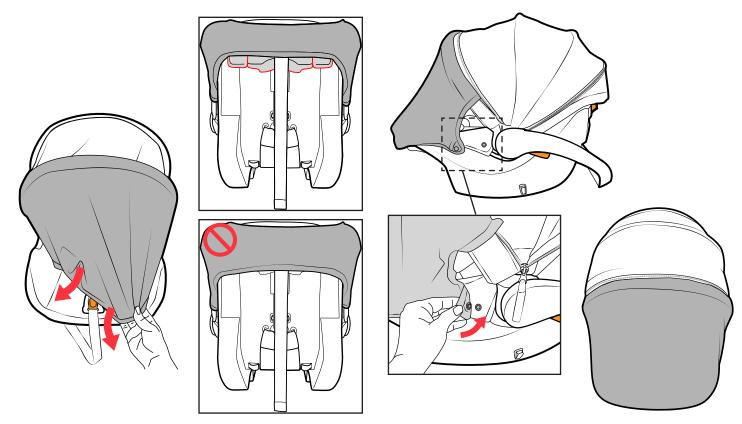


To close the Mesh Panel, pull the Back Panel Fabric back over the Mesh Panel. Secure both sides of the Zipper together and pull the zipper slider up and over the Canopy to close off the Mesh Panel.

Canopy Privacy Shield:

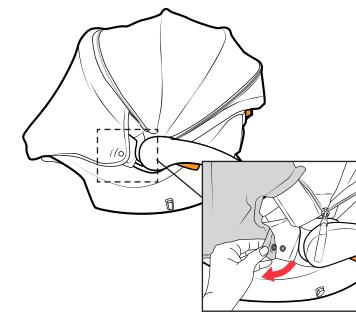


• With the Canopy fully open, locate the zipper on the Front Panel, as shown. Unzip the zipper and fold back the front panel.



Semove the Privacy Shield from the Front Panel section. Pull the Privacy Shield forward and down around the front footrest edge of the car seat. DO NOT cover front lip of car seat latches with privacy shield.

• Secure the Privacy Shield using the snap buttons located below the seat belt guide on each side of the car seat. Make sure the snaps are always secured. DO NOT let unsecured privacy shield hang loose.



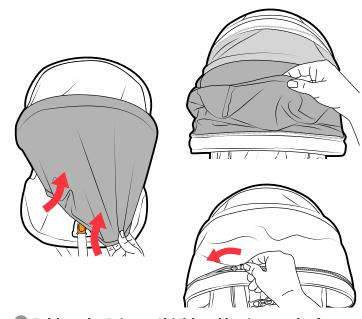
To store the Privacy Shield, undo both side snap buttons. Pull the front edge of the Privacy Shield Fabric from around the front edge of the car seat.

Cleaning Instructions:

Fabrics may be hand washed using mild soap and water, or machine washed in cold water on delicate cycle using mild detergent. Canopy should be hand washed or wiped with a damp cloth and mild detergent. Hang to dry. **DO NOT BLEACH.** Please consult your product manual for additional care and maintenance instructions.

Contact Chicco Customer Service at **1-877-424-4226** for assistance or additional information.





Fold up the Privacy Shield and lay it over the front section of the Canopy. To avoid bunching, fold the Privacy Shield once and lay flat inside the zipper pouch. Pull the Front Panel Fabric forward and over the Privacy Shield. Zip the Zipper closed.